

Tech Prep Student,

Throughout the rest of your high school career, you will have the opportunity to earn college credit for some of the work you are doing now. This credit, along with the opportunity to earn a scholarship, is awarded through Sinclair Community College.

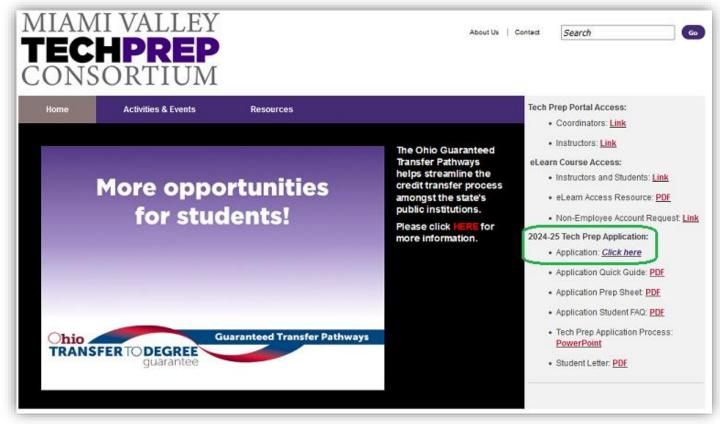
This application is necessary for Sinclair to award college credit and very likely, a scholarship. It **cannot be processed** without a <u>home address</u> and <u>social security</u> number.

Completing this application does not obligate you to attend Sinclair upon graduation.

To make the application easier for you, we have provided an information sheet that you can complete prior to this application. If you have not received that sheet, please ask your career/technical teacher.

Please understand that this is an annual process for all students who are in the Tech Prep program (career/technical) in your school.



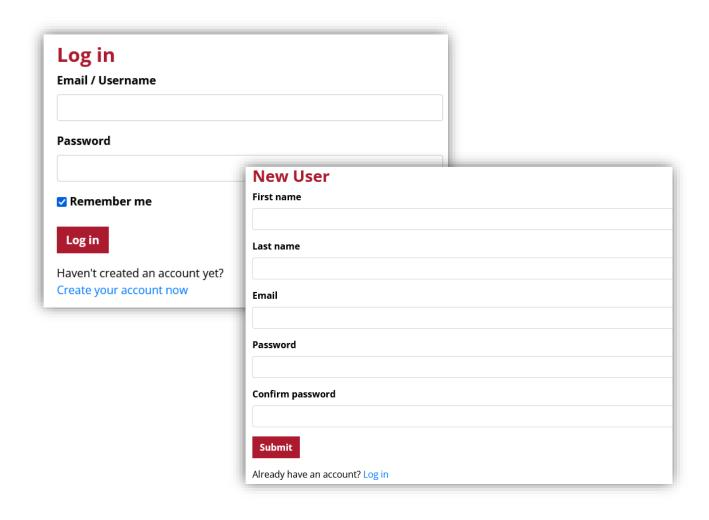


Open your browser and navigate to www.mvtechprep.org

Click Application: Click Here







Click Create your account now

Enter your **Legal** first and last name

Use an email and password that you can easily access

Make the password something you can easily remember, you can change this later



Please check your email An activation link has been sent to demo.student.cmcps@robot-mail.com

Send again

Dear Applicant,

Thank you for creating your application account at Sinclair College. Activate your account by clicking the link below to verify your email address.

Verify your email.

Once you click the link, you will be re-directed to the application portal to log-in and begin your application.

Best, Sinclair College

Your account is activated

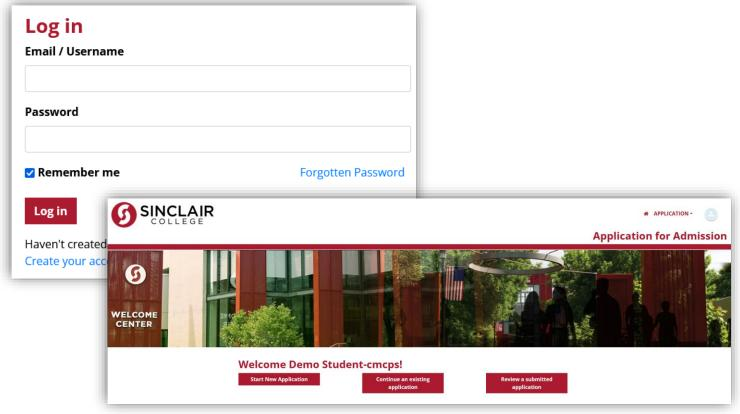
Log in to your account

Check your email for the verification link.

Click Verify your email.

Once verified, click Log in to your account

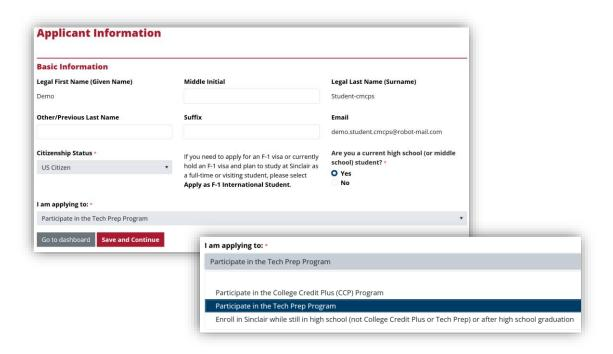




Log in with the credentials you provided earlier.

Click Start New Application



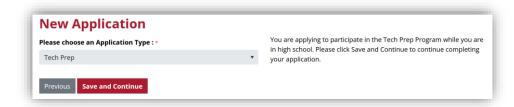


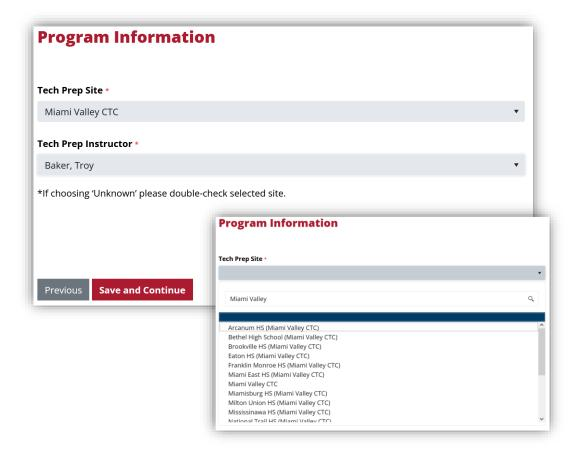
Your first and last name should automatically appear.

Go ahead and enter any other optional information. Note: a suffix is like Jr., Sr., II, III, etc.

Choose I am applying to **Participate in the Tech Prep Program**.







Since you are completing a Tech Prep application, no need to change this.

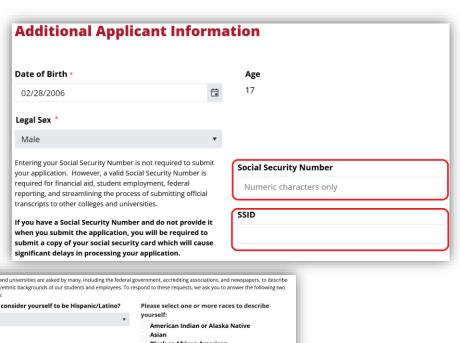
Click Save and Continue.

Select the school or career center where you are taking career tech courses. (Some schools have multiple campuses, so be careful to choose the right one!)

Select your instructor from the list.

(If your teacher does not show in the list, please raise your hand or let your teacher or a staff member know.)





Colleges and universities are asked by many, including the federal government, accrediting associations, and newspapers, to describe the racial/ethnic backgrounds of our students and employees. To respond to these requests, we ask you to answer the following two Do you consider yourself to be Hispanic/Latino? **Black or African American** Native Hawaiian or Other Pacific Islande Cell Phone Number I would like to receive important enrollment Do not Allow Please provide a 10-digit US phone number O Allow Parent Information Home Phone Number Parent or Guardian First Name Parent or Guardian Last Name Please provide a 10-digit US phone number Are you a current/former service member or a Suffix Parent or Guardian Email spouse or dependent of a current/former service member of the U.S. Armed Forces? Street Address City State/Province ZIP Code Parent or Guardian Phone Save and Continu

Enter your birthdate, legal sex (used on government forms), and other demographic information on this page.

A social security number is required to process your application. If you do not have it today, continue on for now, but do not submit your app yet. You will be able to log back in to finish later, once you have it. Students with an unassigned SSN: contact the Tech Prep Office.
Only enter numbers, not dashes

While not required for Sinclair, some schools require students to provide an SSID. Ask your teacher if unsure.

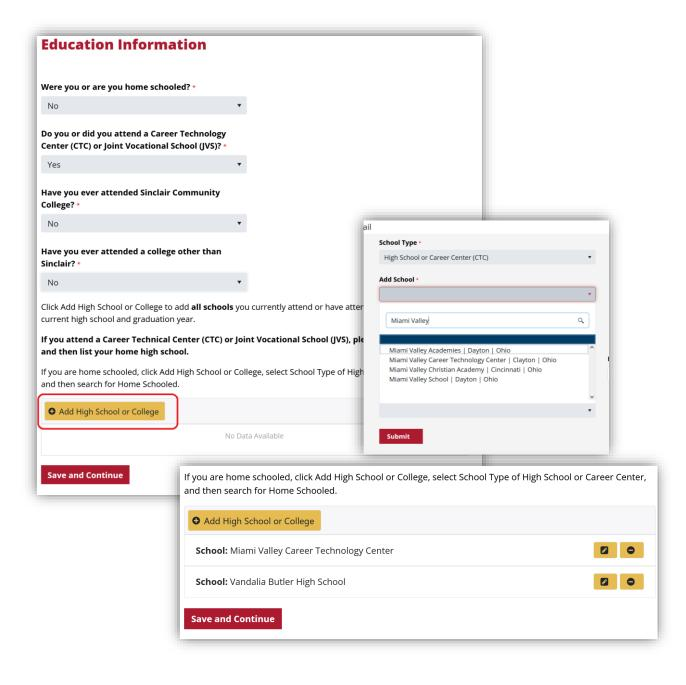


Address Information Although there is no tuition associated with Sinclair credit earned through Career Tech Education. Sinclair requires at least one continuous year's worth of address history, as well as a valid street address, to make a determination about your residency for tuition purposes. If you do not provide this information on your application, your residency may be set to "Out of State resident," and a hold may be placed on your record, preventing registration in courses. Learn more about residency for tuition purposes. Street Address * City * 444 W Third St Dayton ZIP/Postal Code * State * ОН 45402 County (Ohio and Indiana Residents Only) What date did you start living at this address? * 05/15/2013 Montgomery **Save and Continue**

Enter your address information. (For best results, do not use your browser's auto-fill feature.)

If you have lived at this address for less than one year, you will be asked to provide a previous address.





Enter your education information:

Do you attend a career tech center in addition to your home high school?

Have you attended any other college?

Select Yes if you attend College Credit Plus at another college (Clark State, Edison, etc.)

Click Add High School or College.

Add your career tech center first, followed by your home school (from where you will earn your diploma)

Once you've added all schools, click Save and Continue.

Application Submission

If you have a Social Security Number and do not provide it when you submit the application, you will be required to submit a copy of your social security card which will cause significant delays in processing your application.

A valid Social Security Number is required for financial aid, student employment, federal reporting, and streamlining the process of submitting official transcripts to other colleges and universities.

Confirm SSN Status

If you would like to provide your social security number before submitting your application, use the navigation on the left side of your application to return to the Additional Information Page and add your social security number.

Please indicate if you have a social security number:

I certify that the information I have provided on the application is complete and accurate to the best of my knowledge. I understand that misrepresentation of facts on this application may be cause for refusal of admission, cancellation of admission, or suspension from the college. By submitting this application, I agree to abide by the policies and regulations of the college.



Signature *

Typed First Name & Last Name


Submit

If you did not enter your social security number, **stop here**. Log out, write down your username and password, and return later to add it and submit.

If you did enter your social security number, certify, type your electronic signature, and click Submit.

Congratulations, you're done!







Your Tech Prep application has been processed.

Dear Student,

Congratulations! I am pleased to inform you that your Sinclair Tech Prep application has been processed. You now have a **Sinclair portal username** and e-mail address. Your Sinclair username, initial password and e-mail address are listed below:

Your Tartan ID:

Your my.sinclair username and email address:
Your initial my.sinclair password: PassXXXX (XXXX is the last four digits of your SSN)

Thank you and welcome to the Sinclair Tech Prep program!

Regards,

Laura Hinkebein Director, Miami Valley Tech Prep Consortium

Building 6, Room 131 937-512-5146 www.mvtechprep.org

Email Preferences | Unsubscribe | Web Accessibility Help

What's next:

Once submitted, you will receive a confirmation email.

Within 1-5 business days, you will receive an email with your Sinclair login and password.





Thank you for completing the Sinclair Tech Prep Application!



